

AND DESIGN PLANNING + LANDSCAPE ARCHITECTURE 330 Military Cutoff Rd. Suite A3 Wilmington, NC 28403 910.392.4355



Revisions

1. 2-17-2015: REVISED PER CITY TRC COMMNETS

. 03-06-2015: REVISED PER CITY COMMENTS; SHIFTED PARKING SPOTS, ADDED BIKE RACK AND PARKING LOT

ISLANDS

. 03-09-2015: ADDED TREES IN LANDSCAPE

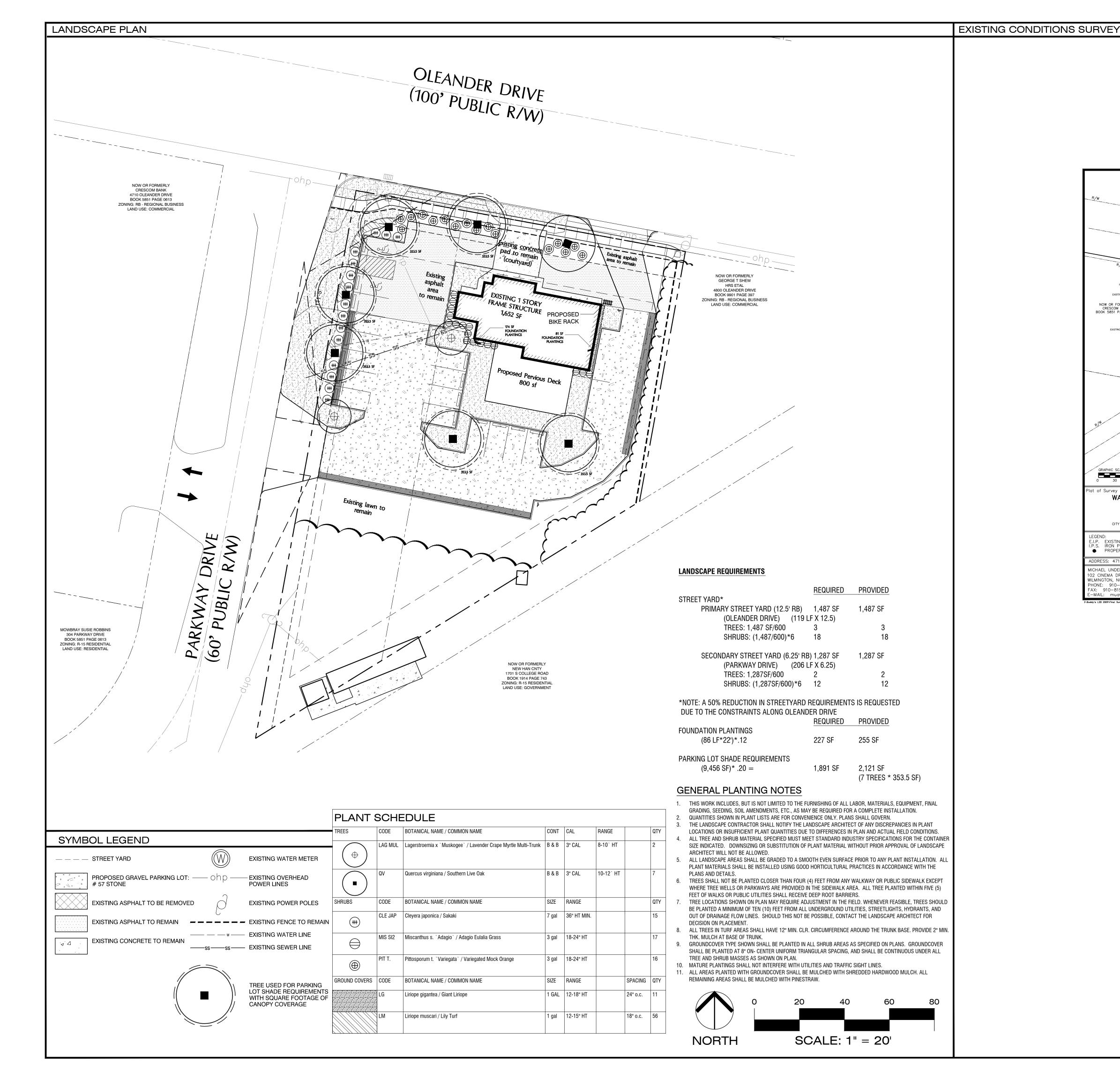
TEP|718 C

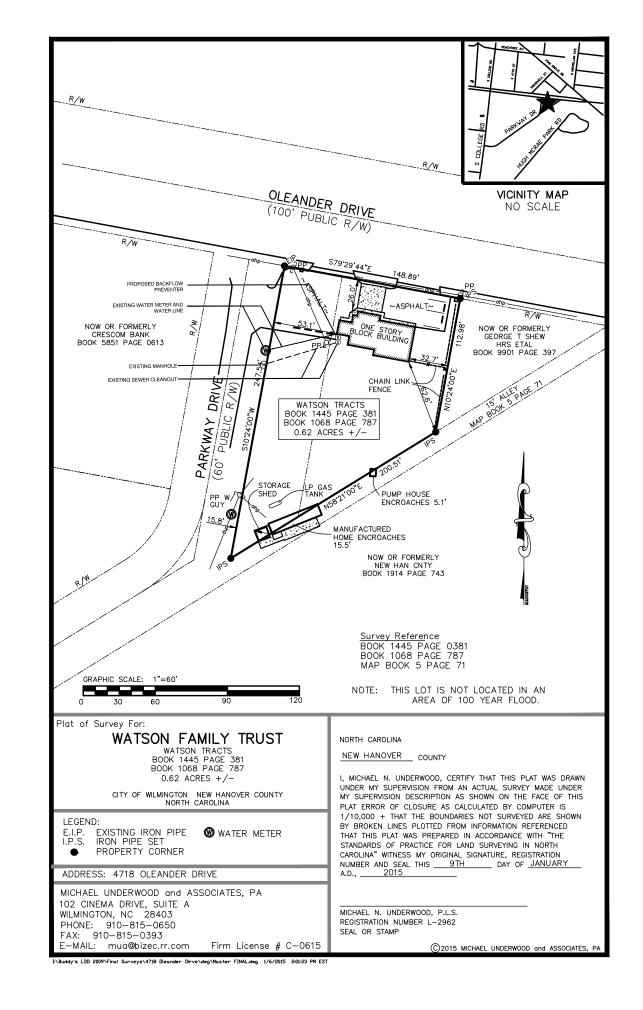
Date: 01/28/2015 Phase: 000 100-870 Job Number: MLD Designed by: Drawn by: ALM Checked by: JWM Sheet Title:

Sheet Number

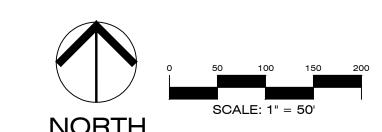
SITE PLAN

of 2 sheets





SURVEY SHOWN HERE PROVIDED BY MICHAEL UNDERWOOD AND ASSOCIATES PA DATED JANUARY 9, 2015.



Approved Construction Plan



LAND DESIGN PLANNING + LANDSCAPE ARCHITECTURE 330 Military Cutoff Rd. Suite A3 Wilmington, NC 28403 910.392.4355



Revisions

- 1. 2-17-2015: REVISED PER CITY TRC COMMNETS
- . 03-06-2015: REVISED PER CITY COMMENTS; SHIFTED PARKING SPOTS, ADDED BIKE RACK AND PARKING LOT

. 03-09-2015: ADDED TREES IN LANDSCAPE **ISLANDS**

STEPF 4718 OL WILMIN PHONE:

Date:	01/28/2015
Phase:	000
Job Number:	100-870
Designed by:	MLD
Drawn by:	ALM
Checked by:	JWM

Sheet Title: LANDSCAPE PLAN & **EXISTING CONDITIONS** SURVEY

Sheet Number